BEST PRACTICE - RAGI MALT

Title of the Programme: Ragi Malt

Goal:- To develop awareness among students and the public about the rich nutritive

value of Ragi Malt.

**Context:** - The Department of Botany started this practice in 2014. We chose to choose

the popularisation of Ragi Malt drink because it is the most nutritive and less expensive.

Ch. Radhika, Head of the Department of Botany, the other faculty members and

students initiated this programme successfully. Fresh and best quality grains are

collected and soaked in water over night. Then the grains are washed in fresh water.

The grains are then tightly tied in a meshed white cotton cloth and hung in open air for

one night. The grains sprout. The sprouted grains are allowed to dry for some hours.

The dried sprouts are finely powdered. The powder is packed in polythene covers and

sealed. These packets are distributed to children in the Annapurna Devi Municipal

High School, Vijayawada-1. The rich and nutritive value of Ragi Malt is explained to the

students. A demonstration of preparation of Ragi Malt is also given.

Evidence of success: - school children showed great enthusiasm in adopting Ragi Malt

in their diet. The School Teaching Staff also took an active part in assembling the

students and distributing the Ragi Malt packets to the students. They did everything to

support and encourage the programme.

**Problems Encountered and resources required:** Initially it was diffident to collect

funds and procure the grains required to prepare the malt and there were less helping

hands. Slowly the number of students who involved themselves in the activity increased

as they became aware of the usefulness of the drink. Students and faculty inspired each

other and made the programme successful.

The school children were slow in understanding the importance of the drink, the energy

and the nutrition it provides. Later they expected the drink to be supplied with milk or

butter milk thrice a week.

Best Practice On

"Ragi Powder"

By

Department of Botany 2015-16









Cleaning Ragi Seeds



Cleaned grains into cotton cloth for sprouting



Sprouted grains on cotton cloth





Sprouted grains in sunlight for drying



Ragi malt powder



Students packing the ragi malt powder



Packed ragi malt powder









CBZ Students creating awareness about Ragi Malt to School Students



Ragi Malt Packets distribution to School Students

## Best Practice On "Ragi Powder" By Department of Botany

2016-17





Students cleaning the grains





Students cleaning the ragi seeds with water





Students tying cleaned ragi seeds to open air







Ragi Malt powder



Students packing the Ragi Malt powder







Packed the Ragi Malt



CBZ Students creating awareness about Ragi Malt to School Students



Ms. Ch. Radhika, Head, Dept. of Botany creating awareness about Ragi Malt to School Students




CBZ Students creating awareness about Ragi Malt to School Students

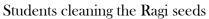


Ragi Malt Packets distribution to School Students

## Best Practice On "Ragi Malt" By Department of Botany

2017-18







Students cleaning the seeds in water



Soaked seeds on cloth



Ms. Ch. Radhika, Head, Dept. of Botany showing this technique



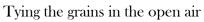
Soaked seeds on cloth















Packing the seeds



Packing the seeds in the presence of Ms.Ch. Radhika







CBZ Students creating awareness about Ragi Malt to School Students



CBZ Students creating awareness about Ragi Malt to School Students



Ragi Malt Packets distribution to School Students